

Cartoon Editorial



Neurofeedback = Mirror of Brain

Min Suk Chung 📵

Department of Anatomy, Ajou University School of Medicine, Suwon, Korea

➤ See the article "Neurofeedback Treatment on Depressive Symptoms and Functional Recovery in Treatment-resistant Patients with Major Depressive Disorder: An Open-label Pilot Study" in volume 34, number 42, e287.

OPEN ACCESS

Received: Oct 2, 2019 **Accepted:** Oct 22, 2019

Address for Correspondence:

Min Suk Chung, MD, PhD

Department of Anatomy, Ajou University School of Medicine, 164 World Cup-ro, Yeongtong-gu, Suwon 16499, Republic of Korea.

E-mail: dissect@ajou.ac.kr

© 2019 The Korean Academy of Medical

This is an Open Access article distributed under the terms of the Creative Commons Attribution Non-Commercial License (https://creativecommons.org/licenses/by-nc/4.0/) which permits unrestricted non-commercial use, distribution, and reproduction in any medium, provided the original work is properly cited.

ORCID iD

Min Suk Chung (D) https://orcid.org/0000-0002-0527-9763

Disclosure


The author has no potential conflicts of interest to disclose.



MS Chung (anatomy.co.kr)

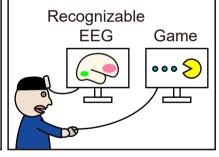
Neurofeedback = Mirror of brain

When putting on makeup, a woman sees her own face.



Then she can check whether the makeup is being done properly.

When treating depression with computer game, a patient sees one's own electroencephalogram (EEG) in real time.

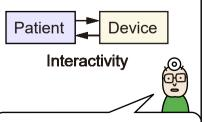


Then one can check whether the treatment is being done properly.



The neurofeedback is like a mirror of brain to help a patient adjust mental status.

So the neurofeedback is an effective augmentation treatment of depression.



Such interactivity of treatment will grow to prominence.